Market Review for July 2022

1st August 2022

TOPIX ended up on the previous month-end. The Japanese equity market was supported by the current ruling parties' election win and expectations for a slowdown of US interest rate rises. The Liberal Democratic Party, one of the current ruling parties, won the majority at the upper house election. The market favoured this, bringing more political stability to Kishida's cabinet. In addition Federal Reserve Chair Powell's comments at the FOMC meeting hinted at a delayed interest rate rise, which underpinned the market.

Table 1. Market performance

2022	As of the end of Jul 2022	Jul 2022	Year to Date
ΤΟΡΙΧ	1,940.31	3.71%	-2.61%
Nikkei 225	27,801.64	5.34%	-3.44%
USD/JPY*	133.65	135.86 (30 Jun)	115.16 (end of 2021)

*Reuters London 4pm



Table 2. Top 5 performing sectors in July 2022

Sector	Return
Marine Transportation	14.31%
Services	10.80%
Precision Instruments	9.97%
Metal Products	5.76%
Electric Appliances	5.53%

Table 4. Top 5 performing stocks* in July 2022

Name	Return
Recruit Holdings (6098 JP)	23.98%
Nihon M&A Center Holdings (2127 JP)	22.31%
Lasertec (6920 JP)	19.72%
Asahi Intecc (7747 JP)	19.58%
Kawasaki Kisen Kaisha (9107 JP)	18.42%

Figure 2. Global Equity Market Monthly Performance (as of the end of Jul 2022, local currency)

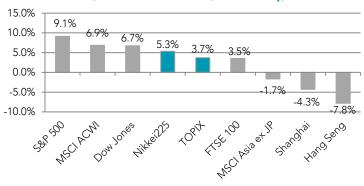


Table 3. Bottom 5 performing sectors in July 2022

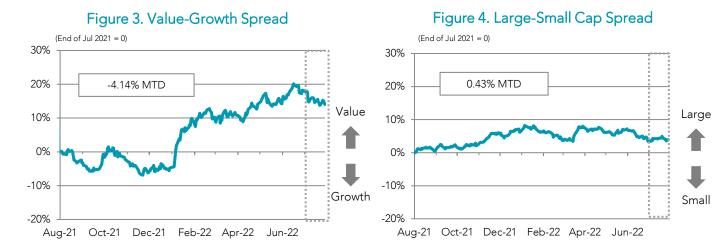
Sector	Return
Insurance	-2.53%
Electric Power & Gas	-2.44%
Air Transportation	-1.76%
Pulp & Paper	-1.71%
Textiles & Apparels	-0.31%

Table 5. Bottom 5 performing stocks* in July 2022

Name	Return
MatsukiyoCocokara (3088 JP)	-8.56%
Dai-ichi Life Holding (8750 JP)	-8.25%
Osaka Gas (9532 JP)	-7.90%
Tokyo Electric Power Holdings (9501 JP)	-7.76%
T&D Holdings (8795 JP)	-7.76%

*Stocks with a market cap of over JPY 500 billion

🔀 SuMi TRUST



The spread between the Russell/Nomura Value Index and the Growth Index (Positive figure means value dominant)

The spread between the Russell/Nomura Large Cap Index and the Small Cap Index (Positive figure means Large Cap dominant)





Data: Bloomberg, Nomura, SuMi TRUST (as at the end of July 2022)

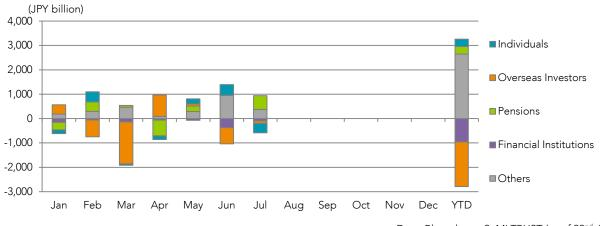


Figure 6. Monthly Investment Activities by Investor Type in the Japanese Equity Market

Data: Bloomberg, SuMi TRUST (as of 22nd July 2022)



Disclaimer – UK

This marketing communication is issued by Sumitomo Mitsui Trust International Limited ("SMTI"). SMTI is authorised and regulated by the United Kingdom's Financial Conduct Authority (the "FCA"), whose address is 12 Endeavour Square, London, E20 1JN, United Kingdom.

This marketing communication has been made available to you only because SMTI has classified you as a professional client in accordance with the FCA's rules. If you have received this marketing communication from a source other than SMTI, you should contact SMTI before using it or relying on it. You must not send this marketing communication to any other person without first having received written approval from SMTI.

The information contained in this marketing communication (the "Material") is being made available for information purposes only and is designed to provide information on the investment services which SMTI may offer to clients.

Nothing in the Material amounts to or should be construed as an actual offer by

SMTI to provide any investment services to any person. If SMTI agrees to provide any investment services to any person, those services will be the subject of a separate written agreement between SMTI and that person. Furthermore,

the Material has not been prepared with any consideration of the individual circumstances of any person to whom it is communicated.

Accordingly, it is not intended to, and does not, constitute a personnel recommendation in relation to the purchase or sale of, or exercise of any rights in relation to, any financial instruments or advice in relation to any investment policy or strategy to be followed. The Material also does not contain the results of any investment research carried out by SMTI and is not intended to amount to a financial promotion of any particular financial instrument which may be referred to in it.

While SMTI uses all reasonable endeavours to ensure the Material is accurate, it has not been prepared with a view to any person relying on it. Accordingly, SMTI accepts no responsibility for any loss caused to any recipient of this document as a result of any error, inaccuracy or incompleteness in the Material, nor for any error in the transmission or receipt of this communication.

Any enquiries regarding the products should be made to:

Hirofumi Hayashi

Head of Investment Management Department

Sumitomo Mitsui Trust International Limited

155 Bishopsgate, London EC2M 3XU, United Kingdom

Direct: +44 (0)20 7562 8405

Email: imd@smtil.com

Sumitomo Mitsui Trust International Limited is authorised and regulated by the

Financial Conduct Authority

© Sumitomo Mitsui Trust International Limited 2025